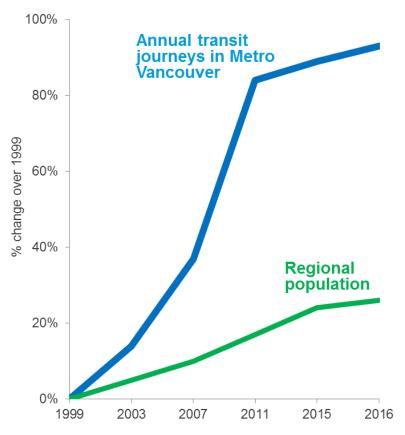




TransLink delivers an integrated, regional transit and transportation system to over 2.4 million people



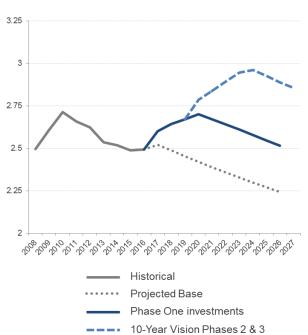


## Today, more than ever, transit keeps our region moving

Source: TransLink; BC Stats

## But when it comes to keeping up with transit and transportation investments, we've stalled

### Service hours per capita





More crowding and pass ups on transit



Increased congestion



## Our strategy and blueprint for multimodal transportation investments

### REGIONAL TRANSPORTATION STRATEGY

**Strategic Framework** 









Half of all trips





Reduce distances people drive by one-third



### Delivering the 10-Year vision: three areas of focus

#### INVEST

to maintain and grow

- Transit
- Roads
- Walking & cycling

### **MANAGE**

the system to be more efficient and user-focused

- Pricing
- Regulation
- Information

#### PARTNER

to make it happen

- Support regional land use objectives
- Effective coordination
- Funding



### **INVEST**: in our system to meet today's demand ...





### ... and shape our region into the future







Millennium Line Broadway Extension

South of Fraser Rapid Transit

Walking and cycling

## MANAGE: by rethinking the way we price mobility to promote fairness, reduce congestion and support investment




Mobility Pricing Independent Commission



**Transit Fare Review** 

## PARTNER: to improve coordination between land use, development, and transit through better guidelines





**Destinations**: Locate along the way



**Distance**: Create a well-coordinated street network



**Design**: Design places for people



**Density**: Concentrate activities near frequent transit

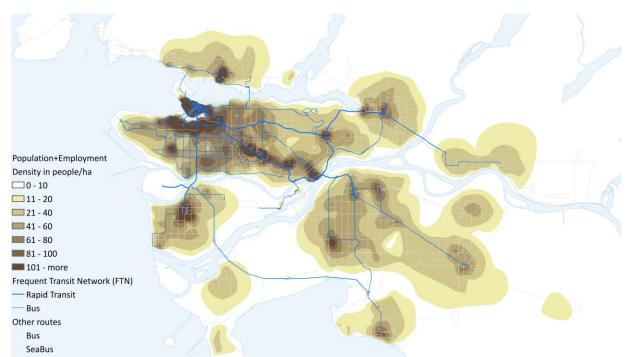


**Diversity**: Encourage a mix of uses



**Demand Management**: Discourage unnecessary driving

### PARTNER: to coordinate growth and development along important transit corridors



The **Frequent** Transit Network are corridors where transit service runs at least every 15 minutes in both directions throughout the day and into the evening, every day of the week.

### PARTNER: to develop better integrated development review processes





Brentwood Town Centre Plaza Redevelopment

# Transit-oriented development in our region is a success story











**7.2 million** square feet of new retail





space for 18,000 new jobs



**7.9 million** square feet of new office





space for **52,600 new jobs** 



**38,190** new homes





space for **95,000** people to live



\$14.1BN in construction value



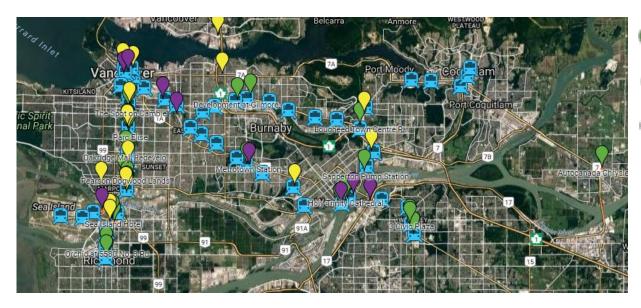


338,400 new construction job man years

\$18.7BN in total program value

As of April 2016

## Development around our transit network continues to grow

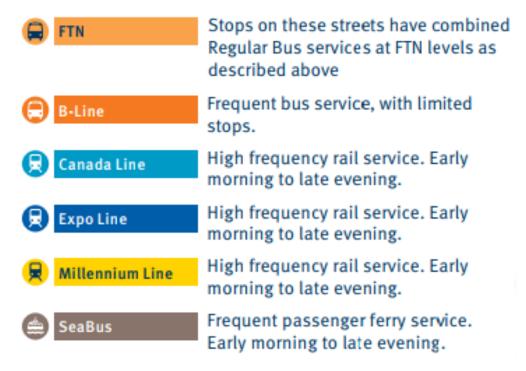


- Active AID Projects = 26
- Expected AID Projects = 17
- Completed AID Projects = 9

As of September 2017



## Continue to focus investments along today and tomorrow's key transit corridors and networks



## Finding new ways to innovate in how we deliver services



Vanpooling



Regional Bike and Car-Share Expansion



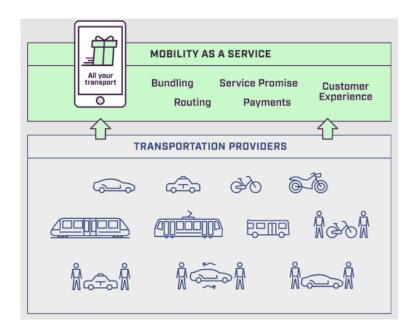
On-Demand Micro Transit

## Improve the customer experience through more dynamic information and digital services









### Accelerating our commitment to sustainability



Sustainability frameworks for buildings and infrastructure: LEED and Envision



Electric bus trials and Low Carbon Fleet Strategy

Tying it all together: updating our planning blueprints

